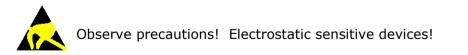


USB 300 / USB 400J / USB 500U

USB Gateway for EnOcean Radio



Patent protected: WO98/36395, DE 100 25 561, DE 101 50 128, WO 2004/051591, DE 103 01 678 A1, DE 10309334, WO 04/109236, WO 05/096482, WO 02/095707, US 6,747,573, US 7,019,241



REVISION HISTORY

The following major modifications and improvements have been made to this document:

Version	Author	Reviewer	Date	Major Changes
1.7	MK	МКА, СВ	01.06.2017	RED and Layout change
1.8	МК		17.04.2019	USB 300 chip -> PCB antenna, USB 400J USB plug shifted 1 mm for more housing clearance and USB 500U introduced
1.9	МК	МКА,МН	6.11.2019	IC->ISED, chapter 7 corrected settings will get lost at power off only for USB 300
2.0	МК		28.01.2021	Dolphin->EasyFit, added typ/max current and QR code label
2.1	МК		06.04.2022	White housing (USB 300 / USB 500U) and UKCA market approval (USB 300)

Published by EnOcean GmbH, Kolpingring 18a, 82041 Oberhaching, Germany www.enocean.com, info@enocean.com, phone +49 (89) 6734 6890

© EnOcean GmbH, All Rights Reserved

Important!

This information describes the type of component and shall not be considered as assured characteristics. No responsibility is assumed for possible omissions or inaccuracies. Circuitry and specifications are subject to change without notice. For the latest product specifications, refer to the EnOcean website: <u>http://www.enocean.com</u>.

As far as patents or other rights of third parties are concerned, liability is only assumed for modules, not for the described applications, processes and circuits.

EnOcean does not assume responsibility for use of modules described and limits its liability to the replacement of modules determined to be defective due to workmanship. Devices or systems containing RF components must meet the essential requirements of the local legal authorities.

The modules must not be used in any relation with equipment that supports, directly or indirectly, human health or life or with applications that can result in danger for people, animals or real value.

Components of the modules are considered and should be disposed of as hazardous waste. Local government regulations are to be observed.

Packing: Please use the recycling operators known to you.



Content

1.	Introduction	4
2.	Technical Data & Environmental Conditions	5
3.	Block Diagram and Protocol Layers	7
4.	Documentation of Protocols and EnOcean Profiles	8
5.	Additional Features of USB 300/400J/500J	9
6.	First Steps with USB 300/400J/500U and DolphinView	10
7.	Product Safety and aditional Hints	11
8.	Market approvals	12



1. INTRODUCTION

USB 300/400J/500U is an EnOcean transceiver module with gateway controller software and USB interface. It can be directly connected to PC's, Wifi access points or smart home servers.



Sample image: USB 300 / USB 500U (white housing)



Sample image: USB 400J (transparent housing)

The USB stick provides bidirectional EnOcean radio protocol to devices with USB interface. Radio messages are sent and received through a virtual serial interface (FTDI Virtual COM Port). In addition, the USB stick provides detailed telegram information like signal strength (RSSI).

Available frequencies:

- 868.300 MHz: USB 300 with CE (EU) and UKCA (UK) approval
- 902.375 MHz: USB 500U with FCC (US) and ISED approval (CA)
- 928.350 MHz: USB 400J with ARIB approval (Japan)

USB 300/400J/500U includes a TCM radio module with EnOcean Gateway Controller software (not customer programmable). Further information about supported commands and features can be found within the TCM 300, TCM 410J and TCM 515U user manuals on the product websites.



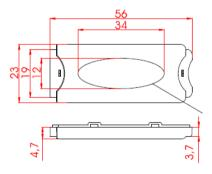
2. TECHNICAL DATA & ENVIRONMENTAL CONDITIONS

Features overview	
Frequency/antenna	USB 300: 868.300 MHz / PCB antenna
	USB 500U: 902.875 MHz / PCB antenna
	USB 400J: 928.350 MHz / PCB antenna
Data rate	125 kBit/s
Modulation type	USB 300: ASK 868 MHz ¹⁾
<i>,</i> ,	USB 500U: FSK 902 MHz ¹⁾
	USB 400J: FSK 928 MHz ¹⁾
Receiver Sensitivity (at 25°C) ²⁾	USB 300: typ96 dBm ²⁾
	USB 500U: typ98 dBm ²⁾
	USB 400J: typ95 dBm ²)
Receiver Category	2
(RED, EN 300 220)	(standard performance)
Tx Output Power	USB 300: max. 6,7 dBm (radiated)
•	USB 500U: typ. 1 dBm (conducted)
	USB 400J: typ. 0 dBm (conducted)
USB power supply current	typ. 50 mA / max. 90 mA
Dimensions (incl. cap)	70 x 23 x 9 mm
OEM label size	39 x 12 mm
USB connector	Тур А
Operating temperature	-20°C to +50°C (max. 90% r.h.)
Radio Regulations	USB 300: RED (EU)
	USB 300U: FCC (US) / ISED (CA)
	USB 400J: ARIB (Japan)

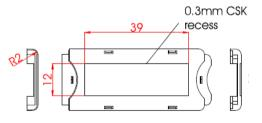
According to ISO/IEC 14543-3-1x
 0.1% telegram error rate (based on the combination of 3 received sub-telegrams).

USB extension cable is recommended for best performance.

Housing:











Label information (USB 300 example):




QR code content:

Identifier	Length of data	Value	
30S	11 characters	EURID (hex)	
+	1 character	Field Separator	
1P	14 characters	Product ID (000B00000041)	
+	1 character		
30P	13 characters	Ordering Code (S3004-K300)	
+	1 character	Field Separator	
2P	6 characters	Step Code - Revision (DD11)	
+	1 character	Field Separator	
S01	15 characters	Manufacturer recognition + Serial Number	

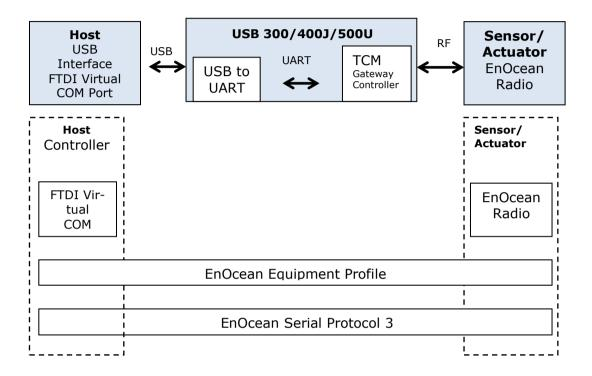
LEDs:

USB 300 and USB 400J:





3. BLOCK DIAGRAM AND PROTOCOL LAYERS





4. DOCUMENTATION OF PROTOCOLS AND ENOCEAN PROFILES

- Plug'n play device drivers are available from USB chip manufacturer FTDI for the operating systems Microsoft Windows, Linux and Apple Mac OS: <u>http://www.ftdichip.com/FTDrivers.htm</u>
- If you want to develop for other host platforms, you can use or adapt available C-source code for Linux OS from FTDI Website: <u>http://www.ftdichip.com/Drivers/VCP.htm</u>
- USB stick uses EnOcean Serial Protocol 3 for control commands and data communication. A description of ESP 3 is available at: <u>http://www.enocean.com/en/knowledge-base/</u>
- The content of EnOcean radio telegrams is standardized by the EnOcean Alliance. You
 will find the latest definition of EnOcean Equipment Profiles (EEP) at:
 http://www.enocean-alliance.org/
- Attention:

The USB stick has been designed for gateway applications, some radio telegrams (e.g. Smart Acknowledge RORGs 0xC6/C7/A7/D0) will be internally processed and not sent to host. For the same reason measurement of sub telegram amount and timing is not supported. It is not customer programmable with DolphinSniffer software.

For detailed protocol tracing it is strongly recommended to use TCM 320 or STM 300 on adapter with DolphinSniffer from the EnOcean Developer Kit.



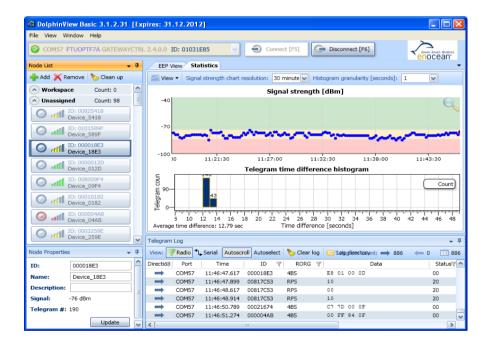
5. ADDITIONAL FEATURES OF USB 300/400J/500J

- The USB stick can be configured as repeater of EnOcean telegrams; this will expand the range of radio devices. In addition, the USB stick can filter EnOcean telegrams; this can avoid heavy data load for the host system.
- For USB 300 the configuration must be done at every startup. USB 400J and USB 500J will store repeater configurations in a flash memory. For details see ESP3 command description.
- The USB stick supports remote management of self-powered radio nodes. For details see ESP3 command description of REMOTE_MAN command.
- The USB stick supports smart acknowledge of self-powered radio nodes internally. This feature enables bidirectional communication for self-powered radio nodes.
- Commands are defined within TCM Gateway Controller and ESP3 documentation, this is available at: http://www.enocean.com/en/knowledge-base/
- For advanced analysis and protocol debugging we recommend EnOcean Developer Kit EDK with DolphinSniffer FW.



6. FIRST STEPS WITH USB 300/400J/500U AND DOLPHINVIEW

- 1. Register download and install DolphinView: <u>https://www.enocean.com/en/support/development-tools/</u>
- Plug USB stick to an USB port of the PC. (USB extension cable is recommended for best performance)
- 3. Start DolphinView and connect to COM port
- 4. Press self-powered switch or learn button of sensor, DolphinView will display telegram





7. PRODUCT SAFETY AND ADITIONAL HINTS

- USB stick should not be exposed to rapid temperature changes shortly before or during operation. Condensation of moisture might damage the device.
- USB stick is not intended to be used in rough environment with heavy vibrations or mechanical shocks.
- The USB stick front cap is used as handling protection during delivery.
- In order to optimize radio performance, use an USB extension cable.
- Installation location of radio nodes should be carefully planned. Application note AN001 at <u>http://www.enocean.com/en/application-notes/</u> will explain basic rules.
- USB 300 only: Any USB stick configurations done by ESP3 commands (e.g. repeater on, filter, maturity time) will be lost in case of power off. If you need these configurations permanent, make sure USB stick has continues power or re-send commands after power down.
- USB stick has been designed for usage with DolphinView. For advanced protocol analysis and debugging we recommend the usage of EnOcean Developer Kit with DolphinView Advanced and DolphinSniffer.
- USB stick has been optimized for cyclic sending/receiving status values and not for continuous data communication; therefore, the radio interface is limited to receive approx.
 90 telegrams per second. Higher traffic can lead to telegram loss.
- Microsoft Windows increases the COM port number for every installed USB stick (FTDI virtual COM port device). If the number reaches 255, you have to reset the device driver and follow the instructions from the company FTDI.



8. MARKET APPROVALS

USB 300 has been designed and tested to fulfil the requirements of CE/RED for the European Union, USB 500U fulfils FCC/ISED (US/CA) and USB 400J ARIB (Japan). Approvals and certifications are based on the delivered radio module hardware with internal antenna and the built-in firmware. According to RED/FCC/ARIB it is not allowed to change hardware and/or firmware.

Market Approval for the EU Market: CE

USB 300 has been developed and tested according to the directives and standards for the EU market. An EU declaration of conformity (EU DoC) can be downloaded from the product website and specific test reports are available on request. USB 300 module can be operated without notification and free of charge in the area of the European Union, and in Switzerland.

The final product package including EnOcean USB 300 must meet all necessary application specific requirement for CE conformity (e.g., building automation application, EU country specific WEEE registration, finished product labelling and country specific documentation with CE).

Duty cycle lock for 868.3 MHz variant:

According to the radio approval for the European Union, the transmission time for the 868.3 MHz frequency band is limited to a duty cycle of 1% (calculated per hour). For details see EN 300 220 and ERC recommendation 70-03.

In order to ensure the 1% duty cycle limit, a watcher function is implemented in firmware. This watcher limits the transmission of telegrams beyond the defined 1 % boundary. If the amount of transmitted bytes exceeds 1% (= 562.5 kByte gross transmitted bytes) in the observed hour, it will block transmission for max. 6 minutes.

The implementation works as follows. The 60-minute regulatory interval is divided into 10 rolling time slots of 6 minutes. For each of these time slots, the number of transmitted bytes is recorded. New telegrams will only be transmitted, if the transmitted byte sum of the 10 observed time slots (this incl. the current slot) and the byte count of current telegram is below 1% limit, which means less than 562.5 kByte gross bytes transmitted.

Remarks:

In order to transmit telegrams with EnOcean Equipment Profile (EEP) content, additional information(e.g. preamble, checksum, ...) is need for the physical layer of the air interface (ISO/IEC 14543-3-10). By default most devices will send 3 redundant sub-telegrams with the same telegram content.

ronowing table provides some sab telegram examplest							
Telegram type	EEP length (byte)	Radio (byte)	Tx time (ms)	max sub-tel/h	max telegram/h		
RPS/1BS	7	15	0.96	37,500	12,500		
4BS	10	19	1.216	29,605	9,868		

Following table provides some sub-telegram examples:



Market Approval for the UK Market: UKCA

Till end of 2022 UK will accept EU (CE) market approval (see above). From 2023 UK will introduce its own market approval system, which is derived from the EU CE (EU directives will be UK statutory instruments, EU standards will be British standards). EnOcean will provide the UK declaration of conformity (UK DoC) document at the product website for download.

The final product package including EnOcean USB 300 must meet all necessary application specific requirement for UK conformity (e.g., building automation application, UK WEEE registration and documentation with UKCA).

Radio Approval for the US Market: FCC

USB 500U (902MHz) is based on the EnOcean TCM 515U radio module. This hardware has a limited modular approval according to FCC. The conformity has been proven and the according documentation has been deposited at EnOcean.

Contains FCC ID: SZV-TCM515U

The enclosed device complies with Part 15 of the FCC Rules. Operation is subject to the following two conditions:

(i.) this device may not cause harmful interference and

(ii.) this device must accept any interference received, including interference that may cause undesired operation.

Radio Approval for the CA Market: ISED (former Industry Canada)

USB 500U (902MHz) is based on the EnOcean TCM 515U radio module. This hardware has a limited modular approval according to FCC. The conformity has been proven and the according documentation has been deposited at EnOcean.

Contains IC: 5713A-TCM515U

The enclosed device complies with Part 15 of the FCC Rules. Operation is subject to the following two conditions:

(i.) this device may not cause harmful interference and

(ii.) this device must accept any interference received, including interference that may cause undesired operation.



Radio Approval for Japan: ARIB

USB 400J (928MHz) is based on the EnOcean TCM 410J radio module. This hardware has an approval according to ARIB STD-T108. The conformity has been proven and the according documentation has been deposited at EnOcean.

When the product is placed on the Japanese market, it must carry the Specified Radio Equipment marking as shown below:

